MOBILIZE


SIMPLIFY

ENGAGE

S MinistryPlatform ■

MPUG

2021



Reflect + Revive

Thursdays @ 11:00 AM

Starts: Sun, Aug 15, 2021

We are a group of women who love to share and be re-energized by our friends.

See Details

Session 1 Widgets: Your Website – Your Way

Reach and serve your community directly from YOUR website in YOUR own unique way!

Presenter - Melissa Reveles
Support - Andrea McGugh

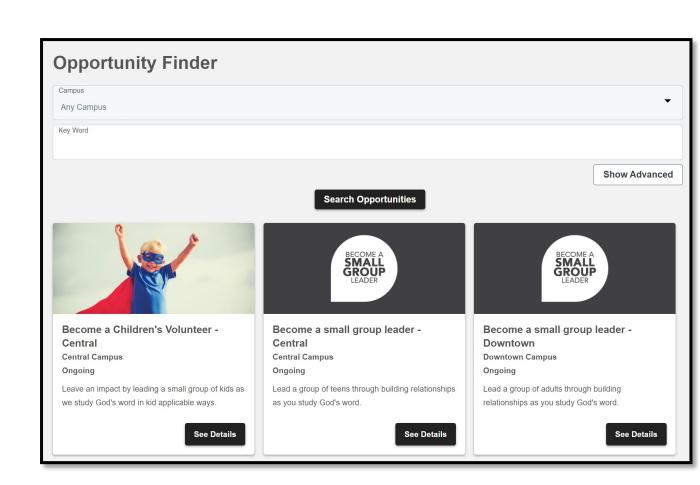
Responsive

Customizable

Stackable

Configurable





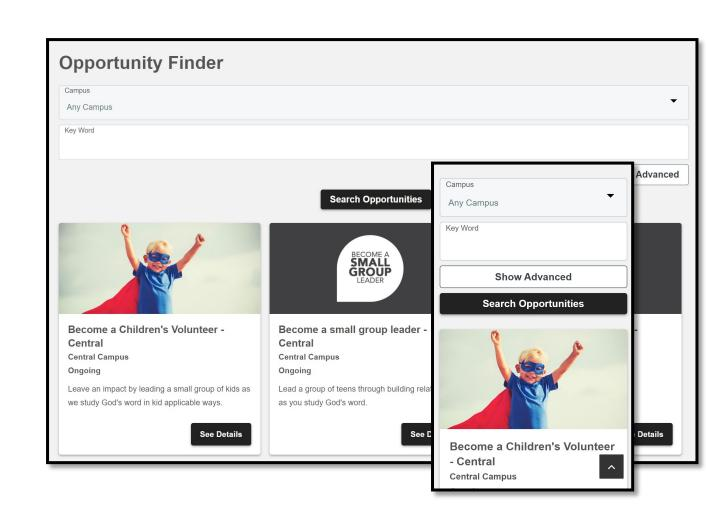
Responsive

Customizable

Stackable

Configurable





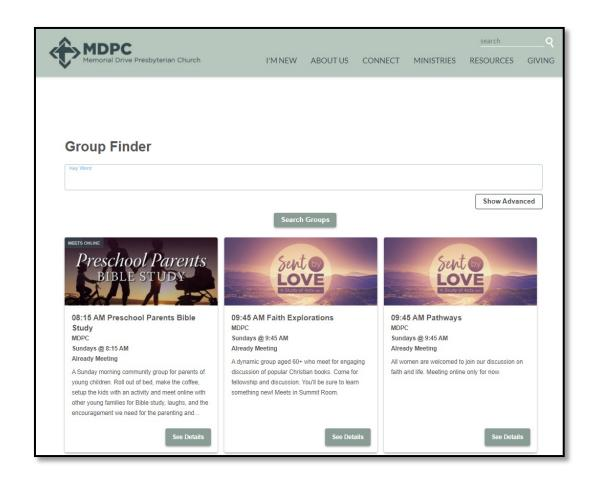
Responsive

Customizable

Stackable

Configurable





Responsive

Customizable

Stackable

Configurable

Live on your website IN your pages



Plan Your Visit We are looking forward to meeting you on your first Sunday. Please fill out the information below so that we can make your experience special. Let Us Know You're Coming First Name*: Last Name*: Email*: Send How else can we serve you? **Personal Details** Complete Form As*: Administrator, MinistryPlatform I would like to visit but I have questions I would like prayer I would like to talk to a Pastor Submit This page features the <u>Plan Your Visit Widget</u> and the <u>Custom Form Widget</u> by <u>MinistryPlatform</u> The Widgets are stacked and notice the Custom Form utilizes conditional logic.

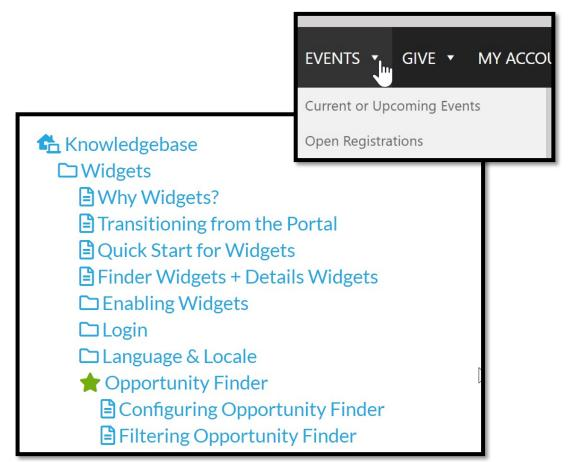
Responsive

Customizable

Stackable

Configurable



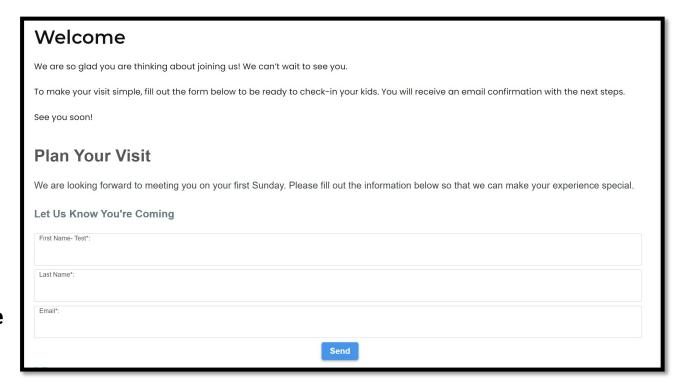


Responsive

Customizable

Stackable

Configurable





Available Widgets - Non-Authenticated

- Login
- Language & Locale
- Group Finder/Group Details
- Opportunity Finder/Opportunity Details
- **Event Finder (Event Details coming soon)**
- Make a Pledge
- Mission Trip Application
- **Custom Form**
- Subscribe to Publication
- Plan Your Visit
- RSS Feeds



Available Widgets - Authenticated

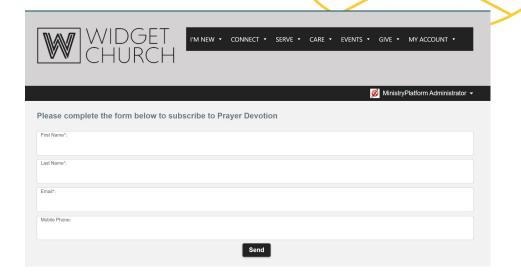
- My Groups
- My Mission Trips
- My Pledges
- My Subscriptions
- One-Click Unsubscribe





What page should I put my widgets on?

• Any page!



Click Here for Prayer

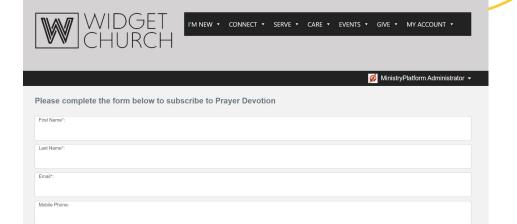




What page should I put my widget on?

- Any page!
- With other page content
- With other widgets
- You home page
- Your women's page
- Your children's page

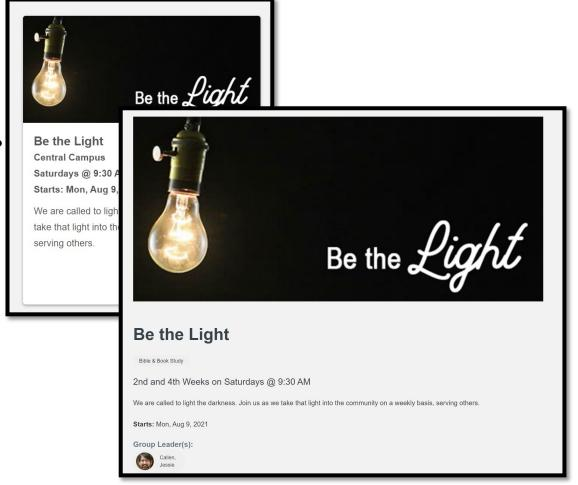




Click Here for Prayer

Should I build a new page for my Widget?

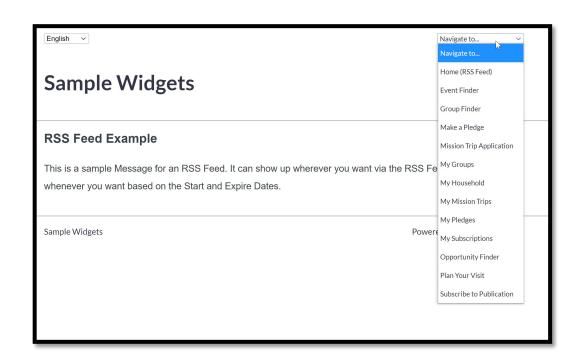
- Possibly!
- Finders? Possibly...
- Finder Details? YES!
- Add to subscriptions? With Hesitancy!
- "My" widgets? Probably...





Can I see my Widgets without access to my website?

- YES! Most of them are available in your widget test page
- Add widgets to the end of your MP URL https://my.widgetchurch.com/widgets
- Do NOT use the sandbox for public consumption





Where do I start?

With a simple Widget (Custom Form, My Groups)

Create a new web page to play on (don't put it in your site menu yet)

Add the following code to the page:

- Update the Highlighted URL to your website in the first section of code
- Add the GUID from one of your Custom Forms in the second section
 You have your first widget!

If the shared script hasn't been added to your website, add it to your desired webpage, replacing my.churchname.net with your church's base MP URL.

Add the Custom Forms Widget to your church website by placing this snippet of code in the body of your chosen webpage.

<mpp-custom-form formguid="de790e5d-b083-4a94-b910-b9fe531f52f0"></mpp-custom-form>

<script id="MPWidgets" src="https://my.churchname.net/widgets/dist/MPWidgets.js"></script>



Tip: While not mandatory, this snippet would typically be placed inside a <div> element with the class "container."



Bonus – Understanding Finders

Group Finder/Group Details
Two pages on your site

Page 1: Group Finder

Page 2: Group Details

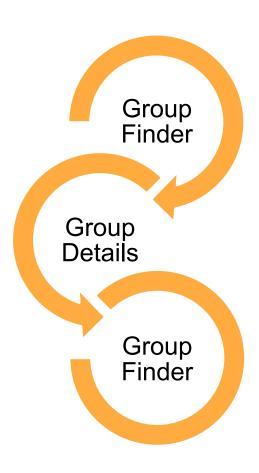
Group Finder:

<mpp-group-finder targeturl="/group-details"></mpp-group-finder>

Group Details:

<mpp-group-details returnurl="/groups"></mpp-group-details>





Question Time!

What questions do we have? Add yours now!



THANK YOU!

